



Above is an elegant but simple setup with a metal arch, fabric and flowers. All decorations were provided by and set up by the wedding party.




Above is the typical setup for a Sunday service. Included in the rental fee: removal of music stands and most cables from the stage, lowering of the microphones on arms, removal of the hymnals from the choir chairs, removal or repositioning of the altar and the podium (for the wedding photos on this page, they were left in place). The organ (on the right) cannot be moved. The piano can be moved a few feet further to the left, if desired. It can also be uncovered for the ceremony.



Vertical view of same wedding setup. Here capturing the skylight.



View from the rear of the sanctuary. The decorations at the end of each pew were provided by the wedding party.



View from the stage to the entrance.




View from left-rear showing nearly all the pews that can accommodate up to 400 people.



The Wiggle Room, located in the rear of the Sanctuary, is a nearly sound-proof room for optional use by parents of young children.



The Sanctuary entrance and foyer. Behind the wooden door at the end of the foyer is our Sanctuary Lounge.



The Sanctuary lounge. This large room is available for the wedding party to relax and prepare before the ceremony.



This restroom is accessed solely from within the Sanctuary lounge and includes a lighted vanity. There are also two public (1 male, 1 female) multi-users restrooms and one family restroom (with changing table) on the other side of the foyer.



View of the entrance to the sanctuary from the courtyard. The Sanctuary lounge is located on the right side of the structure and the multi-user restrooms are located on the left side.